

MEGA AMANAH LINK BALANCED FUND SHARIA BALANCED UNIT LINK

Bloomberg Link: https://www.bloomberg.com/quote/MEGAABF:IJ

October 29, 2021

Investment Objectives

Maintain a balance between investment value growth and securities fluctuations through investment in sharia equity securities, sharia fixed income securities and sharia money market securities.

Sharia Stocks / Equity Mutual Funds 0% - 79% Sukuks / Fixed Income Mutual Funds 0% - 79% Sharia Money Market / Money Market Mutual Funds 0% - 79%

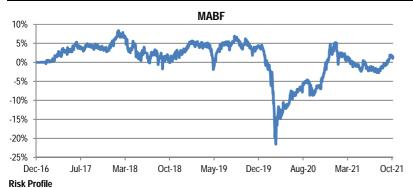
About PFI Mega Life


Established in 2011, PT PFI Mega Life Insurance is a newly structured joint venture life insurance company which combines the global expertise of Prudential Financial Inc with the local market network of CT Corpora. PFI Mega Life offers an array of life insurance products which cater to a wide range of customers, from large entities to individuals.

Top Holdings in Portfolio (Alphabetical Order)

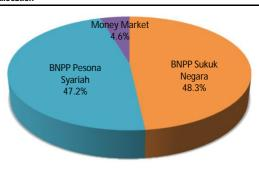
_ 1	
01. Charoen Pokphand Ind. (Stock)	06. PBS026 (Sukuk)
02. Indofood CBP (Stock)	07. PBS027 (Sukuk)
03. PBS012 (Sukuk)	08. Semen Indonesia Stock)
04. PBS017 (Sukuk)	09. Telkom Indonesia (Stock)
05. PBS019 (Sukuk)	10. United Tractors (Stock)

Since Inception Performance





Investment Policy



MMUL* FIUL* BUL* EUL*

Conservative Moderate Aggressiv

Money Market Unit Link (MMUL)

Fixed Income Unit Link (FIUL)

Balanced Unit Link (BUL)

Equity Unit Link (EUL)

Unit	I ink	Information

OTHE LINK INFORMATION				
Inception Date	December 14, 2016			
Unit Link Type	Sharia Balanced			
Assets Under Management	1,715,952,292			
Total Unit Issued	1,691,258			
Custodian Bank	CIMB Niaga			
NAV / Unit	1,014.60			
Currency	Rupiah			
Management Fee Max.	2.00% p.a.			
Custodian Fee Max.	0.25% p.a.			

Investment Risks

- Risk of deteriorating economic and political conditions.
- Risk of liquidity.
- Risk of decrease in investment value.
- Risk of dissolution and liquidation.

Historical Performance

	1 Month	3 Months	6 Months	YTD	1 Year	3 Year	Since Inception	2000
Mega Amanah Link Balanced Fund (MABF)	1.20%	4.06%	2.02%	-0.59%	8.50%	-0.42%	1.46%	-1.90%
Peer Group Index*	1.42%	2.30%	2.25%	1.61%	13.52%	-2.96%	-7.63%	0.66%
Peer Group Index Alpha	-0.22%	1.76%	-0.23%	-2.20%	-5.02%	2.53%	9.09%	-2.56%
Benchmark**	1.27%	3.24%	4.61%	4.96%	13.29%	24.90%	33.00%	6.00%
Benchmark Alpha	-0.07%	0.82%	-2.59%	-5.55%	-4.78%	-25.33%	-31.54%	-7.90%

Notes: *. Sharia Balanced Fund Index (SBFI); **. 45% ISSI + 45% IGSIX + 10% IDR 1Mo TD Rate Net

Disclaime

This report is prepared by PT PFI Mega Life Insurance for informational purposes only and can not be used or used as a basis for offering or selling. This report is based on the circumstances that have occurred and has been carefully prepared by PT PFI Mega Life Insurance even though PT PFI Mega Life Insurance does not guarantee the accuracy or completeness of the report. PT PFI Mega Life Insurance and its officers or employees shall not be liable for any direct or indirect losses arising from any use of this report. Past performance does not reflect future performance. Prospective Investors must understand the risks of investing in Unit Link (Capital Market), therefore prospective Investors must read and understand the contents of Policy/Brochure before deciding to invest.



Jl. T.B. Simatupang Kav. 88, Pasar Minggu, Jakarta Selatan 12520 Phone +62 21 50812100, Fax. +62 21 50812121

